

550 East Main St. Rochester, NY 14604 585.325.5116

County Population: 108,760

Population for whom poverty status is determined:

Overall

105,168

Population Under 18 22,983

Population 25 & Over

74,171

Population over 65

17,386

Living In Poverty

Individuals

10.6% 11,141

Children (Under 18)

13.4% 3,072

Adults 25+

7.6% 5,668

Senior Citizens 65+

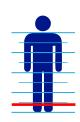
6.0% 1,043

Ontario County

Action For A Better Community, Inc.

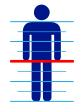
www.abcinfo.org

Race & **Poverty**

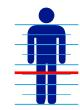


White

African American



Hispanic/Latino



9.3% (9,164)



34.5% (1,370)



Education & Poverty

Adult Population 25+ - 74,171



Educational Attainment

No Degree

7.9% (5,851) Total*

21.7% (1,268) **Living in Poverty** **High School**

28.7% (21,271) Total*

9.8% (2,094) **Living in Poverty** **Associate**

32.6% (24,146) Total*

6.9% (1,674) **Living in Poverty** **Bachelors or Higher**

30.9% (22,903) Total*

2.8% (632) **Living in Poverty**



Employment & Poverty

Unemployment

Median Income

\$36,442

Living Wage for

1 Adult, 1 Child

Household

\$20.55

Median Income w/High School Diploma \$27,258

Hourly Wage for FMR, 2 BR **Apartment** \$16.04



Unemployed 22.5%

Free/Reduced **Lunch Program**

33%

Gender & Poverty **High School Diploma**

Only



\$35,011



Median Median Income **Income**

\$22,113

US Poverty Rate: 15.9% • NYS Poverty Rate: 15.9%

Of Those Families with Female Heads of Household and Children Present

32.7%

Live in Poverty